goosechase

PLAYER INSTRUCTIONS



- Download the GooseChase Android or iPhone app.
- Register for a personal account with an email, username, and password of your choice.
- the name of your game. You must pre-register in Community Pass first! Search for and select the Week 1 Missions Thanksgiving Fun with "Cliff the Turkey", or search by game code BLW7ZW. Access Code is your Community Pass Family ID#.) Game will BEGIN on Monday, 11/1, at 9am and END on Tuesday, 11/30, 4pm. Each week, we add more missions to the list.
- 4. Because you are playing as part of a team, select your team from the list that has already been created for you based upon your registration. Your access code has been emailed to you.
- 5. Once in the game, you'll be presented with the missions you or your team are attempting to complete. Mission types can include Photo/Video or Text. To complete a mission, select it from the list and hit the "Snap Evidence" button.

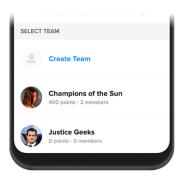


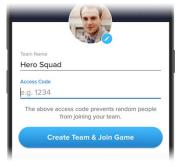


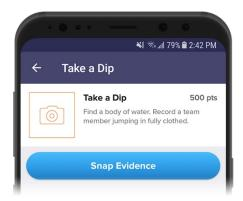












goosechase

PLAYER INSTRUCTIONS



6. Make sure you're completing missions accurately! (e.g. "take a picture with a zebra" means take a picture with a real zebra, not next to a zebra on a computer screen)

Your game organizer can deduct points from your team if your submission falls short.

Bonus points can also be awarded to missions accomplished in extraordinary fashion! (The Recreation Dept. will have fun determining who gets awarded extra points!)

- 7. Using the navigation tabs, you can keep track of how you are doing via the activity feed and the leaderboard, see notifications from the game organizer or review (and resubmit) your previous submissions.
- 8. Most importantly, Have fun! Get really creative, interact with your fellow players and organizers and don't be shy! (Remember to keep it clean—no profanity.)





